Arboricultural Association

# 2022 ANNUAL SUMMARY

For the year **2022–2023** to include summary financial accounts for **2022** 





## Your contacts at the Association

## As of July 1st, 2023

## Volunteers (not remunerated);

All contact details can be found on the Association website www.trees.org.uk

#### **Arboricultural Association Trustees:**

- Chair Michelle Rvan
- Vice Chair Paul Barton
- Co-opted Treasurer Andrew Longland
- Other Trustees: Keith Sacre, Alan Simson, Stella Bolam, Sarah Armstrong, Elizabeth Nicholls, Steve Westmore. Rob Murison and Neil Davies

## Arboricultural Association Trading Ltd Directors (AATL):

Directors of the AATL are the Chair, Vice Chair, CEO and Finance Manager

### **Committee and Working Group Chairs:**

- Finance & Governance Committee
  - Chair Paul Barton
- Resources Committee
   Chair Stella Bolam
- Standards Committee
  - Chair Keith Sacre
- Arborists' Working Group (AWG)
  - Chair Simon Putt
- Consultants' Working Group (CWG)
  - Chair Nick Bolton
- Utility Arboriculture Group (UAG)
  - Chair Andy Gardner
- Women in Arboriculture (WIA)
  - Chair Mandy Maynard

#### The Branches:

Contact details of all branches can be found on the Association website - www.trees.org.uk

- Cornwall
- East Anglia
- Ireland
- Midlands
- Northern

- Scotland
- South Eastern
- · Thames and Chiltern
- Wales
- Western



#### **Arboricultural Association**

The Malthouse, Stroud Green, Standish, Stonehouse, Gloucestershire, GL10 3DL, United Kingdom

Tel: +44 (0)1452 522152 Email: admin@trees.org.uk

#### Association Representation and Liaison: as of July 1st, 2023:

- Action Oak
  - Simon Richmond
- All Party Parliamentary Gardening Horticulture Group (APPGHG)
  - John Parker
- Ash Die Back Health and Safety Taskforce
  - Michael Sankus and John Parker
- British Standards Institution
   B/213 Trees John Parker
- European Arboricultural Council
  - Jonathan Cocking, Charles McCorkell and John Parker
- European Forum on Urban Forestry
  - John Parker
- European Horticulture Group
  - John Parker and Alan Simson (Planning & Infrastructure Subcommittee)
- Fund 4 Trees

(fund raising activity Ride for Research)

- Mick Boddy and Andy Hirons

## **Staff**

(Staff listing as of July 1st, 2023)

(All staff contact details can be found on the website)

- Kate Beamish, Finance and Publications Administrator
- Charlotte Bohin, Business Administrator (Training)
- Hanif Bhula, Finance Manager
- Sarah Bryce, Business Administrator (Registered Consultant Scheme) and Production Editor of the ARB Magazine
- Jenny Faice, Business Administrator (Training)
- Maisey Hammond, Marketing Assistant
- Mark Hemming, Technical Officer
- Françoise Henrion-Brown, Business Development Manager
- Steve Hodsman, Marketing and Communications Manager

- HSE Arboriculture and Forestry
  Advisory Group (AFAG)
  - Simon Richmond and Andy Gardner (UAG)
- London Urban Forest Group
  - John Parker
- National Highways Sector Scheme 18
  - Martin Lennon
- National Tree Safety Group
  - Simon Richmond
- OPM Advisory Group
  - John Parker and Simon Richmond
- Plant Health Alliance
  - John Parker and Keith Sacre
- Scottish Tree Health Advisory Group
  - William Hinchliffe and Fiona Melville
- Society for the Environment
  - Association contact: Jessica Palfreyman
- Trees and Design Action Group
  - Association contact: Mark Hemming
- Sarah Jackson, Training, Events and Fundraising Manager
- Georgina Murray, Business Administrator
- Jess Palfreyman, Membership & Systems Manager
- John Parker, Chief Executive Officer
- **Simon Richmond**, Senior Technical Officer and Editor of the ARB Magazine
- Paul Smith, Technical Officer (Contractor Accreditation Schemes)
- Andrew Stewart, Business Administrator (Events)
- Polly Stone, Business Administrator (Contractor Accreditation Schemes)
- Jane Stuart, Business Administrator

## **Association Reports 2022–23**



# Report of the Chair of Trustees for the period AGM 2022 - AGM 2023

As you can see from the figures presented in this Annual Summary, the Association delivered a very successful financial year in 2022. This was achieved thanks to a lot of activity in every area of the organisation's work, which helped us increase our membership numbers to another record high at the end of that year. Not long after AGM 2022 the Association held a well-received Amenity Conference in Loughborough University, our first in-person Conference since before the pandemic. More than 200 delegates came together to enjoy a great event and some world-class presentations and workshops. The Association team has also held two Arb Shows since the last AGM. In September 2022 this was held as part of APF, and then in May 2023 we returned to Westonbirt where more than 6000 people came through the gates of the arboretum over the two-day event.

An important achievement in the period AGM 2022 – AGM 2023 was the development of a new Committee structure. Our three new Committees are the Finance & Governance Committee (Chaired by Paul Barton), Resources Committee (Chaired by Stella Bolam) and Standards Committee (Chaired by Keith Sacre). We believe that this new structure will offer more effective governance and will be of more assistance to the work of the Association. We are also working on reviewing our working parties and updating their terms of reference in order to make sure we continue to engage our membership and utilise the vast wealth of knowledge and experience our volunteers have. If you are interested in joining a working party or would like to find out more about volunteering for the Association then please contact the Association at admin@trees.org.uk

I would like to make special mention of a particular group of volunteers – the Board of Trustees – who give up so much of their time to help the Association. We currently have a very strong Board with a great range of skills and experience, and have made best use of our co-opted spaces to fill some of the key skills gaps which we have previously identified. I am also very grateful to the support which our Treasurer, Andrew Longland, has offered since he took up the role in 2021. Unfortunately, Andrew will be standing down at AGM 2023, and on behalf of the Board and the whole organisation I would like to thank him for his efforts – we wish him all the best for the future. Big thanks are also due to Alastair Durkin, who became a Trustee in 2015 and stepped down at the beginning of 2023.

There is so much going on at the Association that it is impossible to mention everything, but there is one particular project I would like to draw your attention to which has been a real priority for all of us this year. This is the work we are doing on succession in arboriculture. Where is the next generation of arboriculturists coming from, how do we identify them and encourage them to join arboriculture, and then stay there and develop their careers? And how do we make sure that we achieve diversity in our sector? The Association has done a lot on this since AGM 2022, including setting up a working group with representatives of several other partner organisations in an attempt to identify the issues and find ways to overcome them. Please look out for updates in future ARB Magazines.

Hopefully you will find this Annual Summary of interest and will agree that it is a very positive reflection of the work which has been going on. Many thanks to the team at the Malthouse for everything they do, and to all of our volunteers and members.



I hope you will find the information on the following pages interesting and encouraging, and that this Annual Summary gives you a good flavour of what your Association is doing. These are exciting times and there are some great opportunities out there for arboriculture and for the Association. We will continue to do what we can to make the most of this for the benefit of you, our members, and of the wider tree care community.

**Michelle Ryan**Chair of Trustees

# Report of the Chief Executive Officer for the period AGM 2022 – AGM 2023

It feels to me that the period between the AGMs in 2022 and 2023 has been one of consolidation, as we at last settle down into the world as we find it post-pandemic. Things will never quite be the same as they were in early 2020 before Covid, and in some cases that is a very good thing, but we seem to have reached some stability in whatever the 'new normal' looks like. One of the most obvious signs of this has been the successful consolidation between in-person and online events, with the period between AGM 2022 and AGM 2023 seeing the return of our two biggest in-person events – Arb Show at Westonbirt and Conference at Loughborough – as well as a successful webinar series watched by more than 4400 people from around the world.

We have also continued to maximise the potential of online activities in other areas of the business. This includes using online reassessments to complement on-site inspections in the Approved Contractor Scheme and online training as a key part of our training output. In terms of day-to-day activities, we now hold two Board meetings a year online, as well as many of our committee and working group meetings. Some of our Branches have also started using online meetings for their committees and AGMs. Like many other organisations, we have found that online activities can save time and money and in some cases can be just as effective as the old way of doing things. However, face-to-face contact is and always will be absolutely essential and to this end we continue to ensure that the in-person experience of attending Conference or ARB Show offers something that the online versions never could.

"Very few people know or give credit to the science of tree care, or arboriculture, to give it its proper title." These words could have been written today, but in fact this is a quote from an article by Bill Matthews which was published in the ARB Magazine of December 1971. Have things improved in this respect in any real sense in the intervening half century? Unfortunately, one of the key challenges facing our sector remains the fact that so many people actually know what arboriculture is. Much of our focus over the past twelve months has been trying to address this, whether through producing public-facing materials and resources, attending external events, visiting schools and careers days, lobbying government and much, much more.

It is this lack of recognition of arboriculture which sits behind many of the other challenges we face, including particularly the succession crisis. The Association has been doing a lot of work on this issue over the last year and will continue to do so, working with partner organisations across arboriculture to identify common problems and find practical solutions. Part of this work has involved setting up two groups – the Succession in Arboriculture Group and the Education Working Group, with the latter offering for the first time a forum in which all of the arboricultural education providers in the UK can come together to share ideas and experiences and help us as we try to secure the future of our sector.



As ever, I would like to express my thanks to all of you – volunteers, members and Association staff – for everything you do.

**John Parker** Chief Executive Officer

# Report of the Treasurer for the period January 1st, 2022 - December 31st, 2022

2022 was a sound and consolidating year after a record performance in 2021. Total income was £1,508,334, an increase of 10% compared to 2021(£1,368,802), taking it back to above pre-pandemic levels (£1,460,919 in 2019). Expenditure levels increased to 95% of income compared to 88% in 2021, but this was still below the pre-pandemic level of 97% in 2019.

Face to face Amenity Conference was held for the first time since the pandemic, at Loughborough University, and this contributed 8% to the total income.

The surplus for the year was £64,521 (£161,657 in 2021) another good result which helps us to build up our reserves. A further £137,261 was also added to reserves as a result of gains from the revaluation of the Association's property.

The surplus allows the Charity to continue to provide an ever-improving service to members, and to increase activities in line with the Association's charitable objectives and the vision as set out in the Strategic Plan for 2022-24.

The Association's Balance Sheet continues to get financially stronger with a value of £1,073,286, the majority of which is represented by the freehold land and property at the Malthouse.

The cash in hand was £484,110 as of December  $31^{st}$ , 2022. The previous year it was £471,173. The balance on the Coronavirus Business Interruption Loan (CBIL), taken out in 2020, is down to £143,000 from £200,000.

We expect the Association to show a small loss in 2023, caused largely by a projection of a very modest increase in membership income set against significant increases in costs, including payroll.

This year will also see a new Treasurer appointed to the Board, as I will step down after the AGM in 2023. I would like to thank all of the Board members and the Association staff team in helping me carry out my duties since my appointment to this post.



Finally, I wish the Association all the best in the future and am sure it will continue to grow from strength to strength.

**Andrew Longland**Treasurer

# Report of Arboricultural Association Trading Ltd (AATL) for the period January 1st, 2022 – December 31st, 2022

The accounts of AATL have been approved by the company's auditors. Being wholly owned by the Association, these accounts are incorporated within the Association's annual accounts. The company's accounts have been approved by the Directors of AATL. The AATL Directors express their thanks to the Association's staff team who continue to make AATL a success.

## Michelle Ryan

Chair of Trustees

## Association 2022 accounts and audit

## Receipt of the Accounts of the Association for Financial Year 2022

#### **Trustees' Statement**

The accounts have been audited and given an unqualified report. Copies of the accounts have been filed with Companies House and will be filed with the Charity Commission by the due date.

A full copy of the audited accounts for 2022 is available on the website (<a href="www.trees.org.uk/About-Us/Policies-and-Reports">www.trees.org.uk/About-Us/Policies-and-Reports</a>) or may be obtained from the registered office at The Malthouse, Standish, Stonehouse, Gloucestershire, GL10 3DL, United Kingdom.

A summary for 2022 with a comparison to 2021 is provided in the following pages, as well as details showing year-to-date performance in 2023 alongside the 2023 budget and forecast.

The Association's Strategic Plan 2022–24 was adopted in October 2021 and came into force on January 1st, 2022. This Strategic Plan has been communicated to all members of the Association and other stakeholders.

#### Michelle Ryan

Chair of Trustees

# Independent auditor's report to the members and Trustees of the Association

The summary financial accounts for the year ended December 31st, 2022 included in this report do not constitute statutory financial statements. The summary financial accounts are extracted from the Group's consolidated statutory financial statements for the year ended December 31st, 2022. The auditor has reported on those consolidated financial statements; their report was unqualified and did not contain statements under s498 (2) or (3) Companies Act 2006 or equivalent preceding legislation.

#### **Scott Lawrence**

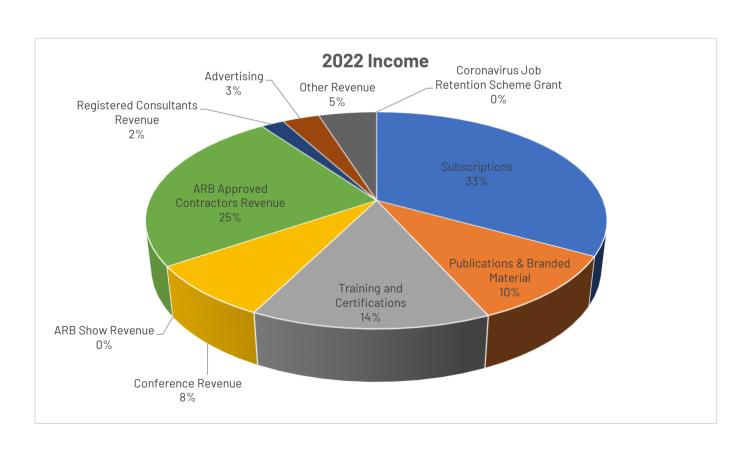
Senior Statutory Auditor
For and on behalf of Hazlewoods LLP, Statutory Auditor

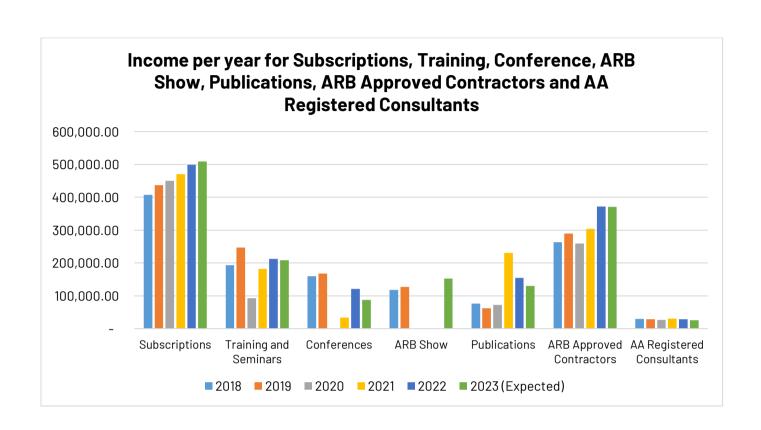
# Arboricultural Association Summary Financial Information January 1st, 2022 – December 31st, 2022

		2022			2021	
Summary consolidated income and expenditure account	Income	Expense	Total	Income	Expense	Total
expenditure account	£'000	£'000	£'000	£'000	£'000	£'000
Activities to further						
the charity's objectives:						
Subscriptions	499.2	(97.9)	401.3	470.6	(64.1)	406.5
Publications	154.1	(142.5)	11.6	231.0	(154.7)	76.3
Conferences	120.8	(133.3)	(12.5)	34.1	(67.4)	(33.3)
Workshops and seminars	212.8	(196.2)	16.6	182.2	(113.8)	68.4
Trade fair	-	(66.4)	(66.4)	-	(6.1)	(6.1)
Meeting costs	-	(35.4)	(35.4)	-	(37.0)	(37.0)
Newsletter and journal	-	(83.7)	(83.7)	-	(82.9)	(82.9)
Political expenditure Coronavirus Job Retention Scheme	-	(11.2)	(11.2)	-	(20.2)	(20.2)
Grant/Other Grants		(20.9)	(20.9)	13.7	(6.0)	7.7
	986.9	(787.5)	199.4	931.6	(552.2)	379.4
		, ,			,	
Activities to generate funds:						
Consultants and contractors	401.3	(331.6)	69.7	334.3	(315.8)	18.5
Marketing and advertising	46.9	(10.1)	36.8	44.8	(13.4)	31.4
Promotion	-	(86.0)	(86.0)	-	(80.5)	(80.5)
Management and administration	-	(122.6)	(122.6)	-	(133.8)	(133.8)
Committees and governance	-	(25.5)	(25.5)	-	(28.8)	(28.8)
Branch expenditure	-	(13.3)	(13.3)	-	(15.6)	(15.6)
Technical support	-	(67.2)	(67.2)	-	(67.0)	(67.0)
Interest received	1.1	-	1.1	0.1	-	0.1
Other activities	72.1	-	72.1	58.0	-	58.0
	521.4	(656.3)	(134.9)	437.2	(654.9)	(217.7)
Totals:	1,508.3	(1,443.8)		1,368.8	(1,207.1)	
Not be a superior and the superior		_			_	101 7
Net income over expenditure:			64.5			161.7
Gains on revaluation of fixed assets			137.3			0.0
Surplus of income over expenditure		_	201.8		•	161.7

	2022		2021	
Summary consolidated balance sheet	2022		2021	
balance sneet	£'000	£'000	£'000	£'000
Fixed assets:		866.4		743.6
Current assets:				
Stock	42.6		31.3	
Debtors	134.7		83.9	
Cash at bank and in hand	484.1		471.2	
	661.4		586.4	
Creditors due within one year:	(351.2)		(315.2)	
		310.2		271.2
Creditors due after one year:		(103.3)		(143.3)
		1,073.3	- -	871.5
Funds:				
Restricted fund		6.1		6.1
Unrestricted fund		925.0		860.5
Revaluation reserve		137.3		0.0
Non-charitable reserves		4.9	_	4.9
		1,073.3		871.5

## **Graphical representation of 2022 income**





Summary consolidated movement in reserve tunds						
31 December	Unrestricted Funds/Revaluation Reserve £	Restricted Funds £	Total £	Movement on previous year		
2017	703,264	6,086	709,350	46,656		
2018	747,738	6,086	753,824	44,474		
2019	790,865	6,097	796,962	43,138		
2020	703,750	6,097	709,847	(87,115)		
2021	865,407	6,097	871,504	161,657		
2022	1,067,189	6,097	1,073,286	201,782		

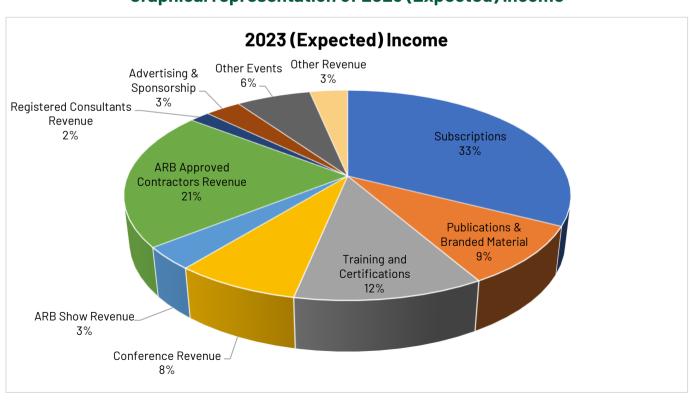
# Presentation of the Budget and Performance for 2023 and Re-forecast Data as at 30 June 2023

In accordance with the Association's established practice, a Business Plan and a Budget for 2023 were approved by the Board of Trustees at the start of the financial year. Performance against Budget is monitored regularly. At the present time – August 2023 – there is no reason to believe that the final outcome for the year will be materially at variance to Budget.

Sales         Sales           Subscriptions         499.226         508.161         508.95           Training & Certifications         211.020         195,000         208.67           Amenity Conference Revenue         83.286         85.000         87.98           ARB Show/APF Revenue         16.513         115.000         152.21           In person events (including Branches)         28.133         30.000         28.00           Online Events         2,898         25,000         25.00           Approved Contractors Revenue         372.372         368.095         370.68           Registered Consultants Revenue         28.927         25.000         25.98           Publications         154.174         120.000         13.53           Advertising Revenue         46.857         45.000         31.55           VET Cert Project Revenue         25.702         40.000         37.88           Other Revenue         33.426         40.000         43.30           Total - Sales         1,508,334         1,606,256         1,627,45           Purchases         8.886         11,000         10.18           Training expenses         8.4874         82,000         89.46           Amenity		Final	Budget	Actual/Forecast
Sales         Subscriptions         499.226         508.161         508.67           Training & Certifications         211.020         195.000         208.63           Amenity Conference Revenue         83.286         85.000         83.98           ARB Show/APF Revenue         16.513         115.000         152.21           In person events (including Branches)         28.133         30.000         28.00           Online Events         2.988         25.000         25.000           Approved Contractors Revenue         28.927         25.000         25.98           Publications         154.174         120.000         130.33           Advertising Revenue         46.857         45.000         31.57           On demand Events         -         10.000         1.81           VET Cert Project Revenue         25.702         40.000         37.86           Other Revenue         39.426         40.000         43.33           Total - Sales         1,508.334         1,608.256         1,627.45           Purchases         84.874         82.000         89.46           Membership Expenses         84.874         82.000         89.46           Amenity Conference Expenditure         80.982         70.000<				June
Subscriptions	Colon	2022	2023	2023
Training & Certifications         211,020         195,000         208,67           Amenity Conference Revenue         83,286         85,000         87,95           ARB Show/APF Revenue         16,513         115,000         152,24           In person events (including Branches)         28,133         30,000         28,000           Online Events         2,698         25,000         370,686           Approved Contractors Revenue         372,372         368,095         370,686           Registered Consultants Revenue         28,927         25,000         25,998           Publications         154,174         120,000         31,57           Advertising Revenue         46,857         45,000         31,57           On demand Events         -         10,000         37,88           VET Cert Project Revenue         39,426         40,000         37,88           Other Revenue         39,426         40,000         37,88           Total - Sales         1,508,334         1,606,256         1,627,45           Total - Sales         1,508,334         1,606,256         1,627,45           Total - Sales         1,508,334         1,606,256         1,627,45           Purchases         8,886         11,000		/ <sub>1</sub> 00 226	508 161	508 075
Amenity Conference Revenue         83,286         85,000         87,98           ARB Show/APF Revenue         16,513         115,000         152,28           In person events (including Branches)         28,333         30,000         28,000           Online Events         2,098         25,000         370,68           Approved Contractors Revenue         372,372         368,095         370,68           Registered Consultants Revenue         28,927         25,000         25,99           Publications         154,174         120,000         130,33           Advertising Revenue         46,857         45,000         31,57           On demand Events         -         10,000         1,81           VET Cert Project Revenue         25,702         40,000         37,88           VET Cert Project Revenue         39,426         40,000         45,30           Total - Sales         1,508,334         1,606,258         1,827,45           Purchases         8,886         11,000         10,18           Training expenses         8,886         11,000         10,18           Training expenses         8,4874         82,000         89,46           Armenty Conference Expenditure         80,982         70,000				
ARB Show/APF Revenue   16.513   115.000   152.21   In person events (including Branches)   28,133   30,000   28,000				
In person events (including Branches)   28,133   30,000   28,000   26,000				
Online Events         2,698         25,000           Approved Contractors Revenue         372,372         368,095         370,686           Registered Consultants Revenue         28,927         25,000         25,99           Publications         154,174         120,000         130,33           Advertising Revenue         46,857         45,000         31,57           On demand Events         -         10,000         1,81           VET Cert Project Revenue         25,702         40,000         37,88           Other Revenue         39,426         40,000         43,33           Total - Sales         1,508,334         1,606,256         1,627,45           Purchases         8,886         11,000         10,18           Training expenses         8,886         11,000         10,18           Training expenses         8,886         11,000         10,18           Amenity Conference Expenditure         80,982         70,000         70,00           ARB Show/APF Expenses         22,683         90,000         99,36           In person events         23,094         10,000         20,38           Online Events         546         500         75           Approved Contractors Expenditu				
Approved Contractors Revenue         372,372         368,095         370,66           Registered Consultants Revenue         28,927         25,000         25,99           Publications         154,174         120,000         130,33           Advertising Revenue         46,857         45,000         31,57           On demand Events         -         10,000         1,81           VET Cert Project Revenue         25,702         40,000         37,86           Other Revenue         39,426         40,000         43,30           Total - Sales         1,508,334         1,606,256         1,627,45           Purchases           Membership Expenses         8,886         11,000         10,19           Training expenses         8,886         11,000         10,19           Amenity Conference Expenditure         80,982         70,000         70,00           ARB Show/APF Expenses         22,683         90,000         19,38           In person events         35,494         10,000         20,38           Online Events         546         500         78           Approved Contractors Expenditure         189,095         156,552         151,53           Registered Consultants Expenditure				20,001
Registered Consultants Revenue         28,927         25,000         25,99           Publications         154,174         120,000         130,33           Advertising Revenue         46,857         45,000         31,50           On demand Events         -         10,000         1,81           VET Cert Project Revenue         25,702         40,000         37,88           Other Revenue         39,426         40,000         43,30           Total - Sales         1,508,334         1,606,256         1,627,45           Purchases         8,886         11,000         10,18           Rembership Expenses         8,886         11,000         10,18           Training expenses         84,874         82,000         89,44           Amenity Conference Expenditure         80,982         70,000         70,00           ARB Show/APF Expenses         22,863         90,000         99,38           In person events         23,094         10,000         20,38           Online Events         546         500         75           Approved Contractors Expenditure         189,095         166,552         151,53           Registered Consultants Expenditure         49,783         50,000         34,18				370.669
Publications   154,174   120,000   130,33   Advertising Revenue   46,857   45,000   31,57   1,600   1,81   1,600   1,81   1,600   1,81   1,600   1,81   1,600   1,81   1,600   1,81   1,600   1,81   1,600   1,81   1,600   1,81   1,600   1,81   1,600   1,81   1,600   1,81   1,600   1,81   1,827,45   1,600   1,827,45   1,600   1,827,45   1,600   1,827,45   1,600   1,827,45   1,600   1,827,45   1,600   1,827,45   1,600   1,827,45   1,600   1,827,45   1,600   1,827,45   1,600   1,827,45   1,600   1,827,45				25,994
Advertising Revenue       46,857       45,000       31,57         On demand Events       -       10,000       1,81         VET Cert Project Revenue       25,702       40,000       37,88         Other Revenue       39,426       40,000       43,30         Total - Sales       1,508,334       1,606,258       1,627,45         Purchases       8,886       11,000       10,18         Training expenses       84,874       82,000       89,46         Amenity Conference Expenditure       80,982       70,000       70,00         ARB Show/APF Expenses       22,663       90,000       99,36         In person events       23,094       10,000       20,38         Online Events       546       500       72         Approved Contractors Expenditure       169,095       156,552       151,53         Registered Consultants Expenditure       8,079       11,000       13,78         Publications Expenses       44,346       30,000       34,18         Marketing Expenditure       49,783       50,000       4,75         Research Grant       5,000       5,000       5,000         Editor's Expenses       16,827       21,000       19,05				130,332
On demand Events         -         10,000         1,88           VET Cert Project Revenue         25,702         40,000         37,88           Other Revenue         39,426         40,000         43,30           Total - Sales         1,508,334         1,606,256         1,627,45           Purchases         8,886         11,000         10,19           Training expenses         84,874         82,000         89,46           Amenity Conference Expenditure         80,982         70,000         70,00           ARB Show/APF Expenses         22,663         90,000         99,36           In person events         23,094         10,000         20,38           Online Events         546         500         76           Approved Contractors Expenditure         169,095         156,552         151,53           Registered Consultants Expenditure         8,079         11,000         13,78           Publications Expenses         44,346         30,000         34,15           Marketing Expenditure         49,783         50,000         4,75           Research Grant         5,000         5,000         5,000           Editor's Expenses         16,827         21,000         19,05				31,571
VET Cert Project Revenue         25,702         40,000         37,88           Other Revenue         39,426         40,000         43,33           Total - Sales         1,508,334         1,606,256         1,627,45           Purchases         *** Purchases***           Membership Expenses         8,886         11,000         10,19           Training expenses         84,874         82,000         89,46           Amenity Conference Expenditure         80,982         70,000         70,000           ARB Show/APF Expenses         22,663         90,000         99,36           In person events         23,094         10,000         20,38           Online Events         546         500         75           Approved Contractors Expenditure         169,095         156,552         151,53           Registered Consultants Expenditure         8,079         11,000         13,78           Publications Expenses         44,346         30,000         34,18           Marketing Expenditure         49,783         50,000         43,47           Partner Sponsorship         4,135         5,000         5,000           Editor's Expenses         16,827         21,000         19,05           A		-		1,812
Other Revenue         39,426         40,000         43,33           Total - Sales         1,508,334         1,606,256         1,627,45           Purchases         Purchases           Membership Expenses         8,886         11,000         10,18           Training expenses         84,874         82,000         89,46           Amenity Conference Expenditure         80,982         70,000         70,000           ARB Show/APF Expenses         22,663         90,000         99,36           In person events         23,094         10,000         20,38           Online Events         546         500         75           Approved Contractors Expenditure         169,095         156,552         151,53           Registered Consultants Expenditure         8,079         11,000         13,78           Publications Expenses         44,346         30,000         34,18           Marketing Expenditure         49,783         50,000         47,75           Research Grant         5,000         5,000         5,000           Editor's Expenses         16,827         21,000         19,05           APPGHG/OHRG         6,000         12,000         12,00           Climbing competitions		25,702		37,887
Purchases         8,886         11,000         10,18           Membership Expenses         8,886         11,000         10,18           Training expenses         84,874         82,000         89,48           Amenity Conference Expenditure         80,982         70,000         70,000           ARB Show/APF Expenses         22,663         90,000         99,38           In person events         23,094         10,000         20,38           Online Events         546         500         75           Approved Contractors Expenditure         169,095         156,552         151,53           Registered Consultants Expenditure         8,079         11,000         13,76           Publications Expenses         44,346         30,000         34,18           Marketing Expenditure         49,783         50,000         43,49           Partner Sponsorship         4,135         5,000         5,000           Editor's Expenses         16,827         21,000         19,05           APPGH6/OHRG         6,000         12,000         12,68           Climbing competitions         -         5,000         8,97           VET Cert Project Expenditure         15,778         32,000         31,68      <				43,303
Purchases           Membership Expenses         8,886         11,000         10,18           Training expenses         84,874         82,000         89,48           Amenity Conference Expenditure         80,982         70,000         70,000           ARB Show/APF Expenses         22,663         90,000         99,36           In person events         23,094         10,000         20,38           Online Events         546         500         75           Approved Contractors Expenditure         169,095         156,552         151,53           Registered Consultants Expenditure         8,079         11,000         13,78           Publications Expenses         44,346         30,000         34,18           Marketing Expenditure         49,783         50,000         43,44           Partner Sponsorship         4,135         5,000         4,75           Research Grant         5,000         5,000         5,000           Editor's Expenses         16,827         21,000         19,06           APPGHG/OHRG         6,000         12,000         12,68           Climbing competitions         -         5,000         8,97           VET Cert Project Expenditure         15,778	Total - Sales			
Membership Expenses       8,886       11,000       10,18         Training expenses       84,874       82,000       89,46         Amenity Conference Expenditure       80,982       70,000       70,000         ARB Show/APF Expenses       22,663       90,000       99,36         In person events       23,094       10,000       20,38         Online Events       546       500       75         Approved Contractors Expenditure       169,095       156,552       151,53         Registered Consultants Expenditure       8,079       11,000       13,78         Publications Expenses       44,346       30,000       34,19         Marketing Expenditure       49,783       50,000       43,49         Partner Sponsorship       4,135       5,000       4,75         Research Grant       5,000       5,000       5,00         Editor's Expenses       16,827       21,000       19,05         APPGHG/OHRG       6,000       12,000       12,68         Climbing competitions       -       5,000       8,97         VET Cert Project Expenditure       15,778       32,000       31,65         Other Purchases       540,088       592,052       615,700		.,000,00	1,000,200	1,027,100
Training expenses       84,874       82,000       89,48         Amenity Conference Expenditure       80,982       70,000       70,00         ARB Show/APF Expenses       22,663       90,000       99,36         In person events       23,094       10,000       20,38         Online Events       546       500       75         Approved Contractors Expenditure       169,095       156,552       151,53         Registered Consultants Expenditure       8,079       11,000       13,78         Publications Expenses       44,346       30,000       34,18         Marketing Expenditure       49,783       50,000       43,47         Partner Sponsorship       4,135       5,000       5,00         Research Grant       5,000       5,000       5,00         Editor's Expenses       16,827       21,000       19,05         APPGHG/OHRG       6,000       12,000       12,68         Climbing competitions       -       5,000       8,97         VET Cert Project Expenditure       15,778       32,000       31,65         Other Purchases       540,088       592,052       615,700	Purchases			
Amenity Conference Expenditure  ARB Show/APF Expenses  122,663  90,000  99,36  In person events  23,094  10,000  20,38  Online Events  546  500  75  Approved Contractors Expenditure  169,095  Registered Consultants Expenditure  8,079  11,000  13,78  Publications Expenses  44,346  30,000  34,19  Arketing Expenditure  49,783  50,000  43,47  Partner Sponsorship  4,135  5,000  5,000  Editor's Expenses  16,827  21,000  19,05  APPGHG/OHRG  6,000  12,000  12,000  12,000  12,000  12,000  14,000  15,000  Climbing competitions  VET Cert Project Expenditure  15,778  32,000  31,65  Other Purchases  540,088  592,052  615,700	Membership Expenses	8,886	11,000	10,198
ARB Show/APF Expenses       22,663       90,000       99,38         In person events       23,094       10,000       20,38         Online Events       546       500       75         Approved Contractors Expenditure       169,095       156,552       151,53         Registered Consultants Expenditure       8,079       11,000       13,78         Publications Expenses       44,346       30,000       34,19         Marketing Expenditure       49,783       50,000       43,41         Partner Sponsorship       4,135       5,000       4,75         Research Grant       5,000       5,000       5,000         Editor's Expenses       16,827       21,000       19,05         APPGHG/OHRG       6,000       12,000       12,68         Climbing competitions       -       5,000       8,97         VET Cert Project Expenditure       15,778       32,000       31,68         Other Purchases       -       1,000       41         Total - Purchases       540,088       592,052       615,70	Training expenses	84,874	82,000	89,465
In person events       23,094       10,000       20,38         Online Events       546       500       75         Approved Contractors Expenditure       169,095       156,552       151,53         Registered Consultants Expenditure       8,079       11,000       13,78         Publications Expenses       44,346       30,000       34,18         Marketing Expenditure       49,783       50,000       43,4         Partner Sponsorship       4,135       5,000       5,000         Research Grant       5,000       5,000       5,000         Editor's Expenses       16,827       21,000       19,05         APPGHG/OHRG       6,000       12,000       12,68         Climbing competitions       -       5,000       31,68         VET Cert Project Expenditure       15,778       32,000       31,68         Other Purchases       -       1,000       41         Total - Purchases       540,088       592,052       615,70	Amenity Conference Expenditure	80,982	70,000	70,000
Online Events       546       500       75         Approved Contractors Expenditure       169,095       156,552       151,53         Registered Consultants Expenditure       8,079       11,000       13,78         Publications Expenses       44,346       30,000       34,19         Marketing Expenditure       49,783       50,000       43,47         Partner Sponsorship       4,135       5,000       5,000         Research Grant       5,000       5,000       5,000         Editor's Expenses       16,827       21,000       19,05         APPGHG/OHRG       6,000       12,000       12,68         Climbing competitions       -       5,000       31,65         VET Cert Project Expenditure       15,778       32,000       31,65         Other Purchases       -       1,000       41         Total - Purchases       540,088       592,052       615,70	ARB Show/APF Expenses	22,663	90,000	99,366
Approved Contractors Expenditure       169,095       156,552       151,53         Registered Consultants Expenditure       8,079       11,000       13,78         Publications Expenses       44,346       30,000       34,18         Marketing Expenditure       49,783       50,000       43,41         Partner Sponsorship       4,135       5,000       5,000         Research Grant       5,000       5,000       5,000         Editor's Expenses       16,827       21,000       19,05         APPGHG/OHRG       6,000       12,000       12,68         Climbing competitions       -       5,000       8,97         VET Cert Project Expenditure       15,778       32,000       31,65         Other Purchases       -       1,000       41         Total - Purchases       540,088       592,052       615,70	In person events	23,094	10,000	20,382
Registered Consultants Expenditure       8,079       11,000       13,78         Publications Expenses       44,346       30,000       34,18         Marketing Expenditure       49,783       50,000       43,41         Partner Sponsorship       4,135       5,000       5,000         Research Grant       5,000       5,000       5,000         Editor's Expenses       16,827       21,000       19,05         APPGHG/OHRG       6,000       12,000       12,68         Climbing competitions       -       5,000       8,97         VET Cert Project Expenditure       15,778       32,000       31,68         Other Purchases       -       1,000       41         Total - Purchases       540,088       592,052       615,70	Online Events	546	500	756
Publications Expenses       44,346       30,000       34,19         Marketing Expenditure       49,783       50,000       43,41         Partner Sponsorship       4,135       5,000       5,000         Research Grant       5,000       5,000       5,000         Editor's Expenses       16,827       21,000       19,05         APPGHG/OHRG       6,000       12,000       12,68         Climbing competitions       -       5,000       31,65         VET Cert Project Expenditure       15,778       32,000       31,65         Other Purchases       -       1,000       41         Total - Purchases       540,088       592,052       615,70	Approved Contractors Expenditure	169,095	156,552	151,532
Marketing Expenditure       49,783       50,000       43,47         Partner Sponsorship       4,135       5,000       4,75         Research Grant       5,000       5,000       5,000         Editor's Expenses       16,827       21,000       19,05         APPGHG/OHRG       6,000       12,000       12,68         Climbing competitions       -       5,000       31,68         VET Cert Project Expenditure       15,778       32,000       31,68         Other Purchases       -       1,000       41         Total - Purchases       540,088       592,052       615,70	Registered Consultants Expenditure	8,079	11,000	13,788
Partner Sponsorship       4,135       5,000       4,75         Research Grant       5,000       5,000       5,000         Editor's Expenses       16,827       21,000       19,05         APPGHG/OHRG       6,000       12,000       12,68         Climbing competitions       -       5,000       8,97         VET Cert Project Expenditure       15,778       32,000       31,65         Other Purchases       -       1,000       41         Total - Purchases       540,088       592,052       615,70	Publications Expenses	44,346	30,000	34,198
Research Grant       5,000       5,000       5,000         Editor's Expenses       16,827       21,000       19,05         APPGHG/OHRG       6,000       12,000       12,68         Climbing competitions       -       5,000       8,97         VET Cert Project Expenditure       15,778       32,000       31,65         Other Purchases       -       1,000       41         Total - Purchases       540,088       592,052       615,70	Marketing Expenditure	49,783	50,000	43,471
Editor's Expenses       16,827       21,000       19,05         APPGHG/OHRG       6,000       12,000       12,68         Climbing competitions       -       5,000       8,97         VET Cert Project Expenditure       15,778       32,000       31,65         Other Purchases       -       1,000       41         Total - Purchases       540,088       592,052       615,70	Partner Sponsorship	4,135	5,000	4,750
APPGHG/OHRG       6,000       12,000       12,68         Climbing competitions       - 5,000       8,97         VET Cert Project Expenditure       15,778       32,000       31,65         Other Purchases       - 1,000       41         Total - Purchases       540,088       592,052       615,70	Research Grant	5,000	5,000	5,000
Climbing competitions       -       5,000       8,97         VET Cert Project Expenditure       15,778       32,000       31,65         Other Purchases       -       1,000       41         Total - Purchases       540,088       592,052       615,70	Editor's Expenses	16,827	21,000	19,052
VET Cert Project Expenditure         15,778         32,000         31,65           Other Purchases         -         1,000         41           Total - Purchases         540,088         592,052         615,70	APPGHG/OHRG	6,000	12,000	12,688
Other Purchases         -         1,000         41           Total - Purchases         540,088         592,052         615,70	Climbing competitions	-	5,000	8,978
Total - Purchases 540,088 592,052 615,70	VET Cert Project Expenditure	15,778	32,000	31,658
	Other Purchases	-	1,000	419
Gross Income 969 2/6 1 01/, 20/, 1 01/ 7E	Total - Purchases	540,088	592,052	615,701
01033 IIICUINE 1,011,73	Gross Income	968,246	1,014,204	1,011,755

<u>Overheads</u>			
Member Publications Expenses	55,101	62,000	49,752
Trustees Expenses	3,481	5,000	7,077
Committees & Other Meetings	87	1,000	500
Branch Events	7,345	5,000	5,949
Staff Expenses	16,402	15,000	14,911
Finance Expenses	20,538	20,250	22,784
Property Costs	18,812	24,000	23,708
Administration Expenses	95,793	100,000	102,283
Staff Overheads	586,373	715,089	716,484
Staff/Trustee Development	-	5,000	2,085
Internet Support and Administration	35,484	38,000	36,269
Legal & Professional Fees	23,494	23,500	23,901
Depreciation, Disposal & Bad Debt	35,403	35,000	34,365
Malthouse Loan Interest	5,412	6,000	5,024
Total - Overheads	007 705	1.057.030	1.045.002
	903,725	1,054,839	1,045,092
Surplus before Contingency expenses	64,521	(40,635)	(33,337)
(Gains on revaluation of assets)/Contingency costs	(137,261)	10,000	4,165
Surplus Income	201,782	(50,635)	(37,502)

## Graphical representation of 2023 (Expected) income



## **Annual General Meeting 2023**

## **Appointment of auditors for the 2023 Accounts**

It is recommended that the following be reappointed as auditors for the coming year:

#### Hazlewoods LLP

Business Advisors and Chartered Accountants
Windsor House, Bayshill Road, Cheltenham, GL50 3AT

## Board of Trustees AGM 2022-2023

After the Annual General Meeting (AGM) in 2022 there were nine elected Trustees of the Association.

Michelle Ryan (2022), Chair

Paul Barton (2020), Vice Chair

Stella Bolam (2022)

Neil Davies (2022)

Rob Murison (2022)

Keith Sacre (2019)

Alan Simson (2019)

Steve Westmore (2021)

(Brackets show year of election).

In addition to the above, three Trustees were co-opted onto the Board between AGM 2022 and AGM 2023.

Andrew Longland (2021), Treasurer

Sarah Armstrong (2022)

Elizabeth Nicholls (2022)

At each AGM, all Trustees who have served a term of three years shall retire from office, other than any Trustee who is in mid-term of office as Chair.

At the close of the period AGM 2022 – AGM 2023, there will one vacancy due to a Trustee reaching the end of their term, and one due to resignation.

These are:

Paul Barton (term ends in 2023)

Alistair Durkin (Resigned in 2023)

**Honorary Titles: President and Vice Presidents** 

President: Position vacant

Vice Presidents: Mr Robin Harper

Mr Robert Hillier OBE Sir Joseph Alan Meale Mr Tony Kirkham MBE

# Election of Association Trustees at AGM 2023

Any member of the Association is entitled to nominate themselves for election to the role of Trustee, including those retiring as Trustees (unless they have served three consecutive terms of office).

The following Trustees are entitled to remain as Trustees without standing for election:

Michelle Ryan (2022), Chair

Stella Bolam (2022)

Neil Davies (2022)

Rob Murison (2022)

Keith Sacre (2019)

Alan **Simson** (2019)

Steve Westmore (2021)

(Brackets show year of election).

#### Nominations received for Trustee Election 2023

Valid nominations have been received from seven nominees:

Paul Barton,

Henri Ghijben,

Paul Jenks,

Sarah **Kiss**,

Billy Ryan,

Robert Widd,

Naomi **Zürcher** 

## **Trustee election process 2023**

Voting is undertaken electronically during August, with the results announced at the 2023 AGM on August 31st, 2023.